June 2018 Monthly Operations Report











Table of Contents

1.0	Volumes and Lane Usage	3
2.0	Revenues	
3.0	Operational Incidents, Issues, and Closures	5
4.0	Mean Time Between Failure (MTBF) and Mean Time to repair (MTTR)	8
5.0	Hybrid Utilization	8
TABL		
Table	le 1 – Monthly Traffic Summaries	4
	le 2 – Managed Lanes Closures to Date	
Table	le 3 – ETCS Issues per CA Schedule 6 Appendix 6-2	8
Table	le 4 - Status of Noncompliance Categories	7
Table	le 5 – Mean Time Between Failure & Mean Time To Repair	8
Table	le 6 – Hybrid Utilization	8
FIGU		
Figur	re 1 – Monthly Traffic Distribution	4
Figur	re 2 – Daily Traffic Counts	5





INTRODUCTION

Pursuant to Schedule 6, Section 1.8.2(a) of the Concession Agreement, Plenary Roads Denver ("PRD") is required to submit a monthly report covering all essential statistics related to the Managed Lanes. The following data covers the month of June 2018. Operationally, June was a positive month. Several routine maintenance tasks were completed, there were minimal incidents to maintained elements, and traffic volumes were consistent with expectations.

1.0 VOLUMES AND LANE USAGE

Over the last several months as more commuters use the transponders for either ExpressToll™ (AVI) or HOV travel, License Plate (LPT) transactions have consistently decreased as a percentage of total traffic volume. The total monthly gantry traffic volume for June 2018 in the I-25 Central and US 36 Managed Lanes was 292,767 and 1,424,700, respectively.

The table below provides the monthly summary for each Managed Lanes roadway, along with a detailed breakdown of weekday volumes. For reference, the AM Peak Period is considered to be weekdays from 6:45 am – 8:45 am. The PM Peak Period is considered to be, weekdays, from 4:15pm – 5:45pm. It should be noted, that the I-25 Managed Lane traffic reflects traffic counts from a single gantry and US 36 Managed Lane counts reflect fourteen gantries, seven gantries in each direction. Therefore, US 36 data will indicate far greater traffic counts that are not comparative to those of I-25.

The following charts depict the distribution of traffic by type (Figure 1) and the daily traffic counts (Figure 2) and for the month.

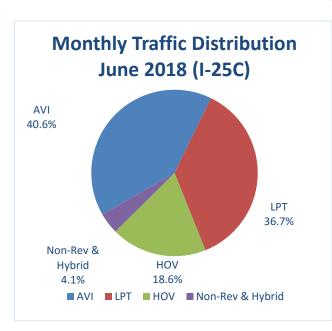
	Traffic	Summary ((US 36)			
	AVI	LPT	HOV	Non-Rev & Hybrid	Total	Hybrid
Total Monthly Traffic	803,553	352,697	227,805	40,645	1,424,700	4,676
Maximum Weekday Traffic	40,989	17,242	9,007	1,946	68,493	276
Average Weekday Traffic	35,197	14,794	7,993	1,796	59,780	195
Average Hourly AM Peak Traffic	5,036	1,838	834	220	7,928	N/A
Average Hourly PM Peak Traffic	5,505	2,133	1,075	232	8,945	N/A





	Traffi	ic Summary ((I-25C)			
	AVI	LPT	HOV	Non-Rev & Hybrid	Total	Hybrid
Total Monthly Traffic	118,794	107,404	54,560	12,009	292,767	1,183
Maximum Weekday Traffic	5,960	5,551	2,335	568	14,108	73
Average Weekday Traffic	5,192	4,579	2,125	531	11,896	52
Average Hourly AM Peak Traffic	713	598	285	72	1,596	N/A
Average Hourly PM Peak Traffic	651	526	255	75	1,432	N/A

Table 1 - Monthly Traffic Summaries



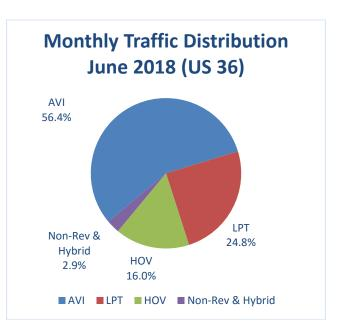
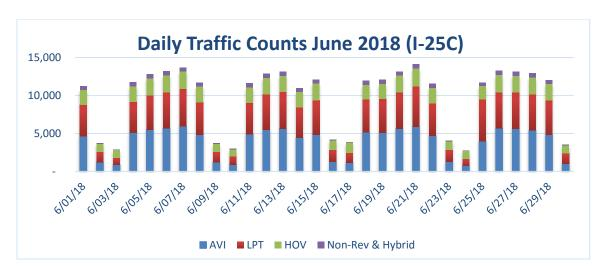


Figure 1 – Monthly Traffic Distribution







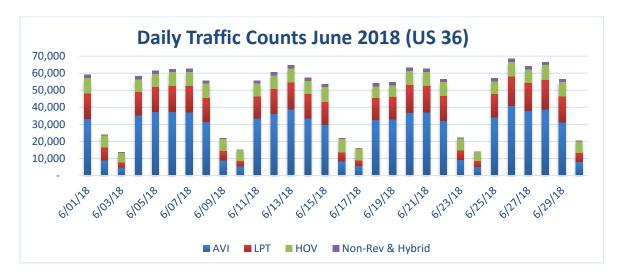


Figure 2 - Daily Traffic Counts

2.0 REVENUES

During the month of June 2018, PRD collected \$719,949 and \$736,003 from users of the I-25 Central and US36 Managed Lanes, respectively. For purposes of this report, revenues are recognized at the time of collection, which is typically sometime after they have been incurred for those customers who are billed based on their license plate. For example, if a single-occupant vehicle uses the lanes in October but pays in January, the associated revenue is attributed to January.

3.0 OPERATIONAL INCIDENTS, ISSUES, AND CLOSURES

The project had numerous routine debris removals, lighting incidents, guardrail incidents, sign incidents, and graffiti control during the month. The routine lighting, guardrail, roadway markings and sign incidents are all planned for repair within the allowable response period and several previously identified lighting incidents were repaired. All incidents were responded to and rectified within the allowable timeframes.

Date	Start	Stop	Duration
July 7, 2017	16:45	17:00	0:15
August 2, 2017	07:34	08:22	0:48
August 3, 2017	16:23	17:05	0:42
August 4, 2017	07:23	07:45	0:22
August 9, 2017	08:45	09:43	0:58
August 11, 2017	07:12	07:45	0:33
August 30, 2017	18:00	19:00	1:00





September 6, 2017 16:13 17:04 0:51 September 8, 2017 08:25 09:15 0:50 September 11, 2017 11:00 12:23 1:23 September 15, 2017 18:19 19:24 1:05 September 29, 2017 15:44 16:40 0:56 October 4, 2017 07:34 08:06 0:32 October 20, 2017 15:19 15:42 0:22 October 20, 2017 14:15 15:06 0:51 October 23, 2017 18:03 18:46 0:43 November 23, 2017 14:47 15:44 0:57 November 29, 2017 16:10 16:37 0:27 December 8, 2017 17:08 18:31 1:23 December 12, 2017 17:33 17:55 0:22 December 14, 2017 08:52 10:15 1:30 January 5, 2018 17:23 17:49 19:19 1:30 January 17, 2018 10:00 11:12 1:12 January 18, 2018 07:26 <				
September 11, 2017 11:00 12:23 1:23 September 15, 2017 18:19 19:24 1:05 September 29, 2017 15:44 16:40 0:56 October 4, 2017 07:34 08:06 0:32 October 12, 2017 15:19 15:42 0:22 October 20, 2017 14:15 15:06 0:51 October 23, 2017 18:03 18:46 0:43 November 23, 2017 16:10 16:37 0:27 November 29, 2017 16:10 16:37 0:27 December 8, 2017 17:08 18:31 1:23 December 12, 2017 17:33 17:55 0:22 December 14, 2017 08:52 10:15 1:23 December 19, 2017 17:49 19:19 1:30 January 5, 2018 17:23 17:49 0:23 January 17, 2018 10:00 11:12 1:12 January 24, 2018 07:26 08:21 0:55 January 29, 2018 11:35 13:33 <t< td=""><td>September 6, 2017</td><td>16:13</td><td>17:04</td><td>0:51</td></t<>	September 6, 2017	16:13	17:04	0:51
September 15, 2017 18:19 19:24 1:05 September 29, 2017 15:44 16:40 0:56 October 4, 2017 07:34 08:06 0:32 October 12, 2017 15:19 15:42 0:22 October 20, 2017 14:15 15:06 0:51 October 23, 2017 18:03 18:46 0:43 November 23, 2017 14:47 15:44 0:57 November 29, 2017 16:10 16:37 0:27 December 8, 2017 17:08 18:31 1:23 December 12, 2017 17:33 17:55 0:22 December 14, 2017 08:52 10:15 1:23 December 19, 2017 17:49 19:19 1:30 January 5, 2018 17:23 17:49 0:23 January 17, 2018 10:00 11:12 1:12 January 28, 2018 07:26 08:21 0:55 January 29, 2018 11:35 13:33 1:58 January 29, 2018 16:50 17:36	September 8, 2017	08:25	09:15	0:50
September 29, 2017 15:44 16:40 0:56 October 4, 2017 07:34 08:06 0:32 October 12, 2017 15:19 15:42 0:22 October 20, 2017 14:15 15:06 0:51 October 23, 2017 18:03 18:46 0:43 November 23, 2017 14:47 15:44 0:57 November 29, 2017 16:10 16:37 0:27 December 8, 2017 17:08 18:31 1:23 December 19, 2017 17:33 17:55 0:22 December 19, 2017 17:49 19:19 1:30 January 5, 2018 17:23 17:49 0:23 January 17, 2018 10:00 11:12 1:12 January 24, 2018 07:26 08:21 0:55 January 29, 2018 11:35 13:33 1:58 January 29, 2018 16:50 17:36 0:46 February 2, 2018 05:00 06:13 1:13 February 13, 2018 07:02 07:28 0:	September 11, 2017	11:00	12:23	1:23
October 12, 2017 07:34 08:06 0:32 October 12, 2017 15:19 15:42 0:22 October 20, 2017 14:15 15:06 0:51 October 23, 2017 18:03 18:46 0:43 November 23, 2017 14:47 15:44 0:57 November 29, 2017 16:10 16:37 0:27 December 8, 2017 17:08 18:31 1:23 December 12, 2017 17:33 17:55 0:22 December 14, 2017 08:52 10:15 1:23 December 19, 2017 17:49 19:19 1:30 January 5, 2018 17:23 17:49 0:23 January 17, 2018 10:00 11:12 1:12 January 18, 2018 17:23 18:32 1:09 January 29, 2018 11:35 13:33 1:58 January 29, 2018 16:50 17:36 0:46 February 2, 2018 05:00 06:13 1:13 February 13, 2018 07:02 07:28 0:	September 15, 2017	18:19	19:24	1:05
October 12, 2017 15:19 15:42 0:22 October 20, 2017 14:15 15:06 0:51 October 23, 2017 18:03 18:46 0:43 November 23, 2017 14:47 15:44 0:57 November 29, 2017 16:10 16:37 0:27 December 8, 2017 17:08 18:31 1:23 December 12, 2017 17:33 17:55 0:22 December 14, 2017 08:52 10:15 1:23 December 19, 2017 17:49 19:19 1:30 January 5, 2018 17:23 17:49 0:23 January 17, 2018 10:00 11:12 1:12 January 24, 2018 07:26 08:21 0:55 January 29, 2018 11:35 13:33 1:58 January 29, 2018 16:50 17:36 0:46 February 2, 2018 05:00 06:13 1:13 February 3, 2018 07:02 07:28 0:26 February 13, 2018 08:17 09:00 0:	September 29, 2017	15:44	16:40	0:56
October 20, 2017 14:15 15:06 0:51 October 23, 2017 18:03 18:46 0:43 November 23, 2017 14:47 15:44 0:57 November 29, 2017 16:10 16:37 0:27 December 8, 2017 17:08 18:31 1:23 December 12, 2017 17:33 17:55 0:22 December 19, 2017 17:49 19:19 1:30 January 5, 2018 17:23 17:49 0:23 January 17, 2018 10:00 11:12 1:12 January 18, 2018 17:23 18:32 1:09 January 24, 2018 07:26 08:21 0:55 January 29, 2018 16:50 17:36 0:46 February 2, 2018 05:00 06:13 1:13 February 3, 2018 07:02 07:28 0:26 February 13, 2018 08:17 09:00 0:43 February 15, 2018 08:43 09:35 0:52 February 20, 2018 11:45 12:22 0	October 4, 2017	07:34	08:06	0:32
October 23, 2017 18:03 18:46 0:43 November 23, 2017 14:47 15:44 0:57 November 29, 2017 16:10 16:37 0:27 December 8, 2017 17:08 18:31 1:23 December 12, 2017 17:33 17:55 0:22 December 14, 2017 08:52 10:15 1:23 December 19, 2017 17:49 19:19 1:30 January 5, 2018 17:23 17:49 0:23 January 7, 2018 10:00 11:12 1:12 January 18, 2018 17:23 18:32 1:09 January 24, 2018 07:26 08:21 0:55 January 29, 2018 11:35 13:33 1:58 January 29, 2018 16:50 17:36 0:46 February 2, 2018 05:00 06:13 1:13 February 8, 2018 07:02 07:28 0:26 February 13, 2018 08:17 09:00 0:43 February 15, 2018 08:43 09:35 0:	October 12, 2017	15:19	15:42	0:22
November 23, 2017 14:47 15:44 0:57 November 29, 2017 16:10 16:37 0:27 December 8, 2017 17:08 18:31 1:23 December 12, 2017 17:33 17:55 0:22 December 14, 2017 08:52 10:15 1:23 December 19, 2017 17:49 19:19 1:30 January 5, 2018 17:23 17:49 0:23 January 17, 2018 10:00 11:12 1:12 January 18, 2018 17:23 18:32 1:09 January 24, 2018 07:26 08:21 0:55 January 29, 2018 11:35 13:33 1:58 January 29, 2018 16:50 17:36 0:46 February 2, 2018 05:00 06:13 1:13 February 8, 2018 07:02 07:28 0:26 February 13, 2018 08:17 09:00 0:43 February 13, 2018 08:47 09:00 0:43 February 20, 2018 10:33 11:12	October 20, 2017	14:15	15:06	0:51
November 29, 2017 16:10 16:37 0:27 December 8, 2017 17:08 18:31 1:23 December 12, 2017 17:33 17:55 0:22 December 14, 2017 08:52 10:15 1:23 December 19, 2017 17:49 19:19 1:30 January 5, 2018 17:23 17:49 0:23 January 17, 2018 10:00 11:12 1:12 January 18, 2018 17:23 18:32 1:09 January 24, 2018 07:26 08:21 0:55 January 29, 2018 11:35 13:33 1:58 January 29, 2018 16:50 17:36 0:46 February 2, 2018 05:00 06:13 1:13 February 8, 2018 07:02 07:28 0:26 February 13, 2018 08:17 09:00 0:43 February 13, 2018 08:31 09:35 0:52 February 20, 2018 08:43 09:35 0:52 February 20, 2018 11:45 12:22	October 23, 2017	18:03	18:46	0:43
December 8, 2017 17:08 18:31 1:23 December 12, 2017 17:33 17:55 0:22 December 14, 2017 08:52 10:15 1:23 December 19, 2017 17:49 19:19 1:30 January 5, 2018 17:23 17:49 0:23 January 17, 2018 10:00 11:12 1:12 January 18, 2018 17:23 18:32 1:09 January 24, 2018 07:26 08:21 0:55 January 29, 2018 11:35 13:33 1:58 January 29, 2018 16:50 17:36 0:46 February 2, 2018 05:00 06:13 1:13 February 8, 2018 07:02 07:28 0:26 February 13, 2018 08:17 09:00 0:43 February 15, 2018 08:43 09:35 0:52 February 20, 2018 11:45 12:22 0:37 February 20, 2018 17:52 18:28 0:36 March 7, 2018 07:22 07:42 0:20	November 23, 2017	14:47	15:44	0:57
December 12, 2017 17:33 17:55 0:22 December 14, 2017 08:52 10:15 1:23 December 19, 2017 17:49 19:19 1:30 January 5, 2018 17:23 17:49 0:23 January 17, 2018 10:00 11:12 1:12 January 18, 2018 17:23 18:32 1:09 January 24, 2018 07:26 08:21 0:55 January 29, 2018 11:35 13:33 1:58 January 29, 2018 16:50 17:36 0:46 February 2, 2018 05:00 06:13 1:13 February 8, 2018 07:02 07:28 0:26 February 13, 2018 08:17 09:00 0:43 February 13, 2018 10:33 11:12 0:39 February 20, 2018 08:43 09:35 0:52 February 20, 2018 08:44 09:16 0:32 February 20, 2018 17:52 18:28 0:36 March 7, 2018 07:22 07:42 0:2	November 29, 2017	16:10	16:37	0:27
December 14, 2017 08:52 10:15 1:23 December 19, 2017 17:49 19:19 1:30 January 5, 2018 17:23 17:49 0:23 January 17, 2018 10:00 11:12 1:12 January 18, 2018 17:23 18:32 1:09 January 24, 2018 07:26 08:21 0:55 January 29, 2018 11:35 13:33 1:58 January 29, 2018 16:50 17:36 0:46 February 2, 2018 05:00 06:13 1:13 February 8, 2018 07:02 07:28 0:26 February 13, 2018 08:17 09:00 0:43 February 13, 2018 10:33 11:12 0:39 February 15, 2018 08:43 09:35 0:52 February 20, 2018 11:45 12:22 0:37 February 20, 2018 17:52 18:28 0:36 March 7, 2018 07:22 07:42 0:20 March 7, 2018 16:49 17:26 0:37 <td>December 8, 2017</td> <td>17:08</td> <td>18:31</td> <td>1:23</td>	December 8, 2017	17:08	18:31	1:23
December 19, 2017 17:49 19:19 1:30 January 5, 2018 17:23 17:49 0:23 January 17, 2018 10:00 11:12 1:12 January 18, 2018 17:23 18:32 1:09 January 24, 2018 07:26 08:21 0:55 January 29, 2018 11:35 13:33 1:58 January 29, 2018 16:50 17:36 0:46 February 2, 2018 05:00 06:13 1:13 February 8, 2018 07:02 07:28 0:26 February 13, 2018 08:17 09:00 0:43 February 13, 2018 08:43 09:35 0:52 February 20, 2018 11:45 12:22 0:37 February 20, 2018 17:52 18:28 0:36 March 7, 2018 07:22 07:42 0:20 March 7, 2018 07:36 08:23 0:47 March 14, 2018 16:58 17:45 0:47	December 12, 2017	17:33	17:55	0:22
January 5, 2018 17:23 17:49 0:23 January 17, 2018 10:00 11:12 1:12 January 18, 2018 17:23 18:32 1:09 January 24, 2018 07:26 08:21 0:55 January 29, 2018 11:35 13:33 1:58 January 29, 2018 16:50 17:36 0:46 February 2, 2018 05:00 06:13 1:13 February 8, 2018 07:02 07:28 0:26 February 13, 2018 08:17 09:00 0:43 February 13, 2018 10:33 11:12 0:39 February 15, 2018 08:43 09:35 0:52 February 20, 2018 08:44 09:16 0:32 February 20, 2018 11:45 12:22 0:37 February 20, 2018 17:52 18:28 0:36 March 7, 2018 07:22 07:42 0:20 March 7, 2018 07:36 08:23 0:47 March 14, 2018 16:58 17:45 0:47	December 14, 2017	08:52	10:15	1:23
January 17, 2018 10:00 11:12 1:12 January 18, 2018 17:23 18:32 1:09 January 24, 2018 07:26 08:21 0:55 January 29, 2018 11:35 13:33 1:58 January 29, 2018 16:50 17:36 0:46 February 2, 2018 05:00 06:13 1:13 February 8, 2018 07:02 07:28 0:26 February 13, 2018 08:17 09:00 043 February 13, 2018 10:33 11:12 0:39 February 15, 2018 08:43 09:35 0:52 February 20, 2018 10:43 09:35 0:52 February 20, 2018 11:45 12:22 0:37 February 20, 2018 17:52 18:28 0:36 March 7, 2018 07:22 07:42 0:20 March 7, 2018 16:49 17:26 0:37 March 12, 2018 07:36 08:23 0:47 March 14, 2018 16:58 17:45 0:47	December 19, 2017	17:49	19:19	1:30
January 18, 2018 17:23 18:32 1:09 January 24, 2018 07:26 08:21 0:55 January 29, 2018 11:35 13:33 1:58 January 29, 2018 16:50 17:36 0:46 February 2, 2018 05:00 06:13 1:13 February 8, 2018 07:02 07:28 0:26 February 13, 2018 08:17 09:00 0:43 February 13, 2018 10:33 11:12 0:39 February 15, 2018 08:43 09:35 0:52 February 20, 2018 08:44 09:16 0:32 February 20, 2018 11:45 12:22 0:37 February 20, 2018 17:52 18:28 0:36 March 7, 2018 07:22 07:42 0:20 March 7, 2018 16:49 17:26 0:37 March 12, 2018 07:36 08:23 0:47 March 14, 2018 16:58 17:45 0:47	January 5, 2018	17:23	17:49	0:23
January 24, 2018 07:26 08:21 0:55 January 29, 2018 11:35 13:33 1:58 January 29, 2018 16:50 17:36 0:46 February 2, 2018 05:00 06:13 1:13 February 8, 2018 07:02 07:28 0:26 February 13, 2018 08:17 09:00 0:43 February 13, 2018 10:33 11:12 0:39 February 15, 2018 08:43 09:35 0:52 February 20, 2018 08:44 09:16 0:32 February 20, 2018 11:45 12:22 0:37 February 20, 2018 17:52 18:28 0:36 March 7, 2018 07:22 07:42 0:20 March 7, 2018 16:49 17:26 0:37 March 12, 2018 07:36 08:23 0:47 March 14, 2018 16:58 17:45 0:47	January 17, 2018	10:00	11:12	1:12
January 29, 2018 11:35 13:33 1:58 January 29, 2018 16:50 17:36 0:46 February 2, 2018 05:00 06:13 1:13 February 8, 2018 07:02 07:28 0:26 February 13, 2018 08:17 09:00 0:43 February 13, 2018 10:33 11:12 0:39 February 15, 2018 08:43 09:35 0:52 February 20, 2018 08:44 09:16 0:32 February 20, 2018 11:45 12:22 0:37 February 20, 2018 17:52 18:28 0:36 March 7, 2018 07:22 07:42 0:20 March 7, 2018 16:49 17:26 0:37 March 12, 2018 07:36 08:23 0:47 March 14, 2018 16:58 17:45 0:47	January 18, 2018	17:23	18:32	1:09
January 29, 2018 16:50 17:36 0:46 February 2, 2018 05:00 06:13 1:13 February 8, 2018 07:02 07:28 0:26 February 13, 2018 08:17 09:00 0:43 February 13, 2018 10:33 11:12 0:39 February 15, 2018 08:43 09:35 0:52 February 20, 2018 08:44 09:16 0:32 February 20, 2018 11:45 12:22 0:37 February 20, 2018 17:52 18:28 0:36 March 7, 2018 07:22 07:42 0:20 March 7, 2018 16:49 17:26 0:37 March 12, 2018 07:36 08:23 0:47 March 14, 2018 16:58 17:45 0:47	January 24, 2018	07:26	08:21	0:55
February 2, 2018 05:00 06:13 1:13 February 8, 2018 07:02 07:28 0:26 February 13, 2018 08:17 09:00 0:43 February 13, 2018 10:33 11:12 0:39 February 15, 2018 08:43 09:35 0:52 February 20, 2018 08:44 09:16 0:32 February 20, 2018 11:45 12:22 0:37 February 20, 2018 17:52 18:28 0:36 March 7, 2018 07:22 07:42 0:20 March 7, 2018 16:49 17:26 0:37 March 12, 2018 07:36 08:23 0:47 March 14, 2018 16:58 17:45 0:47	January 29, 2018	11:35	13:33	1:58
February 8, 2018 07:02 07:28 0:26 February 13, 2018 08:17 09:00 0:43 February 13, 2018 10:33 11:12 0:39 February 15, 2018 08:43 09:35 0:52 February 20, 2018 08:44 09:16 0:32 February 20, 2018 11:45 12:22 0:37 February 20, 2018 17:52 18:28 0:36 March 7, 2018 07:22 07:42 0:20 March 7, 2018 16:49 17:26 0:37 March 12, 2018 07:36 08:23 0:47 March 14, 2018 16:58 17:45 0:47	January 29, 2018	16:50	17:36	0:46
February 13, 2018 08:17 09:00 0:43 February 13, 2018 10:33 11:12 0:39 February 15, 2018 08:43 09:35 0:52 February 20, 2018 08:44 09:16 0:32 February 20, 2018 11:45 12:22 0:37 February 20, 2018 17:52 18:28 0:36 March 7, 2018 07:22 07:42 0:20 March 7, 2018 16:49 17:26 0:37 March 12, 2018 07:36 08:23 0:47 March 14, 2018 16:58 17:45 0:47	February 2, 2018	05:00	06:13	1:13
February 13, 2018 10:33 11:12 0:39 February 15, 2018 08:43 09:35 0:52 February 20, 2018 08:44 09:16 0:32 February 20, 2018 11:45 12:22 0:37 February 20, 2018 17:52 18:28 0:36 March 7, 2018 07:22 07:42 0:20 March 7, 2018 16:49 17:26 0:37 March 12, 2018 07:36 08:23 0:47 March 14, 2018 16:58 17:45 0:47	February 8, 2018	07:02	07:28	0:26
February 15, 2018 08:43 09:35 0:52 February 20, 2018 08:44 09:16 0:32 February 20, 2018 11:45 12:22 0:37 February 20, 2018 17:52 18:28 0:36 March 7, 2018 07:22 07:42 0:20 March 7, 2018 16:49 17:26 0:37 March 12, 2018 07:36 08:23 0:47 March 14, 2018 16:58 17:45 0:47	February 13, 2018	08:17	09:00	0:43
February 20, 2018 08:44 09:16 0:32 February 20, 2018 11:45 12:22 0:37 February 20, 2018 17:52 18:28 0:36 March 7, 2018 07:22 07:42 0:20 March 7, 2018 16:49 17:26 0:37 March 12, 2018 07:36 08:23 0:47 March 14, 2018 16:58 17:45 0:47	February 13, 2018	10:33	11:12	0:39
February 20, 2018 11:45 12:22 0:37 February 20, 2018 17:52 18:28 0:36 March 7, 2018 07:22 07:42 0:20 March 7, 2018 16:49 17:26 0:37 March 12, 2018 07:36 08:23 0:47 March 14, 2018 16:58 17:45 0:47	February 15, 2018	08:43	09:35	0:52
February 20, 2018 17:52 18:28 0:36 March 7, 2018 07:22 07:42 0:20 March 7, 2018 16:49 17:26 0:37 March 12, 2018 07:36 08:23 0:47 March 14, 2018 16:58 17:45 0:47	February 20, 2018	08:44	09:16	0:32
March 7, 2018 07:22 07:42 0:20 March 7, 2018 16:49 17:26 0:37 March 12, 2018 07:36 08:23 0:47 March 14, 2018 16:58 17:45 0:47	February 20, 2018	11:45	12:22	0:37
March 7, 2018 16:49 17:26 0:37 March 12, 2018 07:36 08:23 0:47 March 14, 2018 16:58 17:45 0:47	February 20, 2018	17:52	18:28	0:36
March 12, 2018 07:36 08:23 0:47 March 14, 2018 16:58 17:45 0:47	March 7, 2018	07:22	07:42	0:20
March 14, 2018 16:58 17:45 0:47	March 7, 2018	16:49	17:26	0:37
	March 12, 2018	07:36	08:23	0:47
March 22, 2018 17:05 17:50 0:45	March 14, 2018	16:58	17:45	0:47
	March 22, 2018	17:05	17:50	0:45





Remaining Closure Hours Available (Ref: CA 29.7)			0 hours 0 minutes
Total			52 hours 47 minutes
June 29, 2018	15:28	16:53	1:25
June 28, 2018	17:56	19:17	1:21
June 19, 2018	16:35	17:02	0:27
June 14, 2018	07:50	15:00	9:10* (0:00)
June 12, 2018	08:11	09:00	0:49
June 5, 2018	08:48	09:32	0:44
May 29, 2018	16:04	16:57	0:53
May 25, 2018	10:19	10:53	0:34
May 18, 2018	17:45	18:35	0:50
May 15, 2018	18:07	18:57	0:50
May 14, 2018	17:24	18:30	1:06
May 11, 2018	16:27	17:17	0:50
May 10, 2018	07:09	07:49	0:40
May 9, 2018	15:35	16:13	0:38
May 4, 2018	17:57	19:17	1:20
May 4, 2018	15:58	17:48	1:50
April 26, 2018	16:08	16:44	0:36
April 26, 2018	08:58	09:44	0:46
April 19, 2018	18:07	18:50	0:43
April 9, 2018	11:00	11:40	0:40
March 29, 2018	08:47	10:15	1:28
March 27, 2018	16:55	17:42	0:47

Table 2 – Managed Lanes Closures to Date

The table below provides a listing of ETCS items recorded this month, consistent with Appendix 6-2 of Schedule 6.

Element ID	Cat	Element	Performance Item	PRD Notified	Contractual Cure Period	Cure Achieved
None						

^{*}June 14, 2018 incident counted as zero duration in Table 2, as the Relevant Event was actioned per the Concession Agreement.





Table 3 – ETCS Issues per CA Schedule 6 Appendix 6-2

The table below provides a status of all Noncompliance categories in accordance with paragraph 1.2 of Schedule 10.

Non- compliance Location	Nature	Cause	Cure Date	Uncured Non- compliance Point	Unexpired Non- compliance Point	365 Day Expiration Date	1095 Day Expiration Date
Promenade West Toll Point	Incorrect toll schedule	Incorrect Toll Schedule was applied during a software update on 3/7/16	3/16/16 (Period II) Customer Accounts Corrected	0	3	3/16/17	3/16/19

Table 4 – Status of Noncompliance Categories

4.0 MEAN TIME BETWEEN FAILURE (MTBF) AND MEAN TIME TO REPAIR (MTTR)

Mean Time Between Failure (MTBF) and Mean Time To Repair (MTTR) data is provided in the table below. Only Maintained Elements that were repaired during the reporting period and had a failure type breakdown are listed in the table. We consider a breakdown to be a failure when the element cannot be used for its intended purpose until repaired.

Maintained Element	Mean Time Between Failure (MTBF) (Hours)	Mean Time To Repair (MTTR) (Hours)
None	N/A	N/A

Table 5 – Mean Time Between Failure & Mean Time To Repair

5.0 HYBRID UTILIZATION

Total Hybrid	Trips
I-25 Central	1,183
US 36	4,676

Table 6 – Hybrid Utilization





Fuel-efficient "Hybrid" vehicles are permitted to access the Express Lanes free of charge, regardless of occupant numbers, provided that they have obtained a permit from CDOT, obtained a Hybrid transponder from E-470, and display an E-470 Hybrid decal on the vehicle's windshield.





OPERATIONS AND MAINTENANCE MONTHLY REPORT JUNE 2018

US 36 and I-25 Express Lanes Project

Prepared for:

Plenary Roads Denver, LLC 1700 Lincoln Street, Suite 3000 Denver, CO 80203

Attention: Mr. Christian Guevara, PE



Prepared By:

Ferrovial Services 10525 West 120th Avenue Broomfield, CO 80021 United States of America

Justin Doles, PE Project Manager





OPERATIONS AND MAINTENANCE – MONTHLY REPORT JUNE 2018 US 36 and I-25 Express Lanes Project

Revision	Date	♠ Approved
Rev. 0	07/06/2018	Just De

This report titled *Operations and Maintenance Monthly Report, June 2018* has been prepared by Ferrovial Services for the exclusive use of Plenary Roads Denver, LLC (PRD). No other party is an intended beneficiary of this report or the information, opinions, and conclusions contained herein. Any use by any party other than PRD of any of the information, opinions, or conclusions is the sole responsibility of said party. The use of this report shall be at the sole risk of the user regardless of any fault or negligence of PRD or Ferrovial Services.

The information and analyses contained herein have been completed to a level of detail commensurate with the objectives of the assignment and in light of the information made available to Ferrovial Services at the time of preparation. This report and its supporting documentation have been reviewed and/or checked for conformance with industry-accepted norms. To the best of the information and belief of Ferrovial Services, the information presented in this report is accurate to within the limitations specified herein.

This report is Ferrovial Services pdf file: OM Monthly Report June 2018.pdf. Any reproductions or modifications of this report are uncontrolled and may not be the most recent revision.





The O&M Monthly Report contains all relevant information for the month of June 2018. Ferrovial Services continues ongoing and preventive maintenance activities for the I-25 and US36 Managed Lanes Project.

Ferrovial Services Commitment to Safety

Ferrovial Services conducted weekly toolbox talk meetings during the month. The purpose of the tool box talks is to cover important safety items that relate to the project such as near misses, "better ways" as to how safety is conducted for the Project, and discussion on safety procedures for maintenance activities. In addition to the toolbox talks, Ferrovial Services conducts a weekly progress meeting. This is a forum for feedback from staff on Operations, Incident Response, and Maintenance activities.

Toolbox Talks this month included:

- Heat Illness
- Thermal Stress Policy
- Materials Handling
- Work Zone Safety
- Carbon Monoxide Safety

A. Summary of the Planned Maintenance Activities for the Upcoming Month – July 2018

Ferrovial Services has identified the upcoming planned maintenance activities as described in Table 1.7.1.3 of The Maintenance Management Plan. These activities include preventative and routine maintenance in order to successfully operate and maintain the Project. A listing of the planned maintenance activities for the month of July 2018 is included below.





FIG. A-1 Planned Maintenance Activities for July 2018

X – INDICATES THE DAY THE TASK IS

DI ANNED																																	
Performance Standard Identification Number (Table	Work Activity- Description	Frequency																Jul-1	8														
6.1)			1	2	3	4	5	6	7	8	9	10	11	12	13	14	15	16	17	18	19	20	21	22	23	24	25	26	27	28	29	30	31
			S	M	Т	W	Т	F	S	S	М	Т	w	Т	F	S	S	M	Т	w	Т	F	S	S	M	Т	w	Т	F	S	s	M	Т
ML-1	MAINTENANCE PATROL	Daily		х	х		х	х			х	х	х	х	х			х	х	х	х	х			х	х	х	х	х			х	х
ML-1	FLEXIBLE PAVEMENT OBSERVATION / REPAIR	F-52		х							х							х							х							х	
ML-1	RIGID PAVEMENT OBSERVATION / REPAIR	F-52		х							х							х							х							х	
ML-10	CRACK SEALING	F-1		х	х																												Т
ML-9	CONCRETE SEALING	F-1		х	х																												
ML-4	DELINEATORS & MARKERS OBSERVE / CLEAN / REPAIR	F-12				х	х																										
ML-2	DRAINAGE STRUCTURE (INLET) INSPECTION	F-1									х																						
ML-2	DRAINAGE (INLET) OBSERVE/ CLEAN / REPAIR	F-12									х																						
ML-2	DRAINAGE (PIPE/CULVERT) OBSERVE / CLEAN / RPR	F-12									х																						
ML-5.1	GUARDRAIL, SAFETY BARRIER						х					х																					Г
ML 5.2	IMPACT ATTENUATORS												х																				
ML-6	SIGN OBSERVATION / REPAIR	F-52				х							х							х							х						П
ML-8	STREET LIGHTING OBSERVATION / REPAIR	F-52		х							х							х							х							х	
ML-10	HERBICIDE & WEED CONTROL MAINTENANCE	F-52									х	х						х							х								
ML-12	GRAFFITI OBSERVATION / REMOVAL	F-52					х							х							х							х					
ML-14	LITTER OBSERVATION / REMOVAL	Daily		х	х	х	х	х			х	х	х	х	х			х	х	х	х	х			х	х	х	х	х			х	х
ML-15	NODE BUILDING 2 MAINTENANCE	F-1						х							х							х							х				
ML-15	SAND STORAGE DOME MAINTENANCE	F-1																				х											
	REVERSIBLE LANE OPERATIONS	Daily		х	х	х	х	х			х	х	х	х	х			х	х	х	х	х			х	х	х	х	х			х	х
	GATE MAINTENANCE & REPAIR			х							х							х							х								

Frequency of Activity:

Daily – Daily Activity F-4 – Quarterly Activity

F-52 – Weekly Activity

F-2 – Semi-Annual Activity

F-12 – Monthly Activity

F-1 – Annual Activity







B. Summary of Performed and Completed Maintenance Activities

Fig. B-1 Performed and Complete Maintenance Activities for June 2018

X Indicates the day of the month that the task was completed.

^ IIIUICate	es une uay or une m	<u>VIIIII IIIAL</u>	the task was completed.																													
Performance Standard Identification Number (Table	Work Activity-	Frequency		Jun-18																												
6.1)			1	2	3	4	5	6	7	8	9	10	11	12	13	14	15	16	17	18	19	20	21	22	23	24	25	26	27	28	29	30
			F	S	S	М	Т	W	Т	F	S	S	М	Т	W	Т	F	S	S	М	Т	W	Т	F	S	S	М	Т	W	Т	F	S
ML-1	MAINTENANCE PATROL	Daily	x			x	x	x	x	x			x	x	x	X	x			x	x	x	x	x			x	x	x	x	x	
ML-1	FLEXIBLE PAVEMENT OBSERVATION / REPAIR	F-52						X							x							X							X			
ML-1	RIGID PAVEMENT OBSERVATION / REPAIR	F-52						X							x							x							x			
ML-4	DELINEATORS & MARKERS OBSERVE / CLEAN / REPAIR	F-12					x							X							X							X				
ML-2	DRAINAGE (INLET) OBSERVE/ CLEAN / REPAIR	F-12							x							x							x							x		
ML-5.1	GUARDRAIL, SAFETY BARRIER																			x												
ML 5.2	IMPACT ATTENUATORS																			x												
ML-6	SIGN OBSERVATION / REPAIR	F-52				X							X							x							x					
ML-8	ELECTRICAL SUPPLY INSPECTION / REPAIR	F-12														X																
ML-10	HERBICIDE & WEED CONTROL MAINTENANCE	F-52				x	x	х	x	x			x	x	x	X	x			x	x	x	x	х			x	X	x	x	x	
ML-12	GRAFFITI OBSERVATION / REMOVAL	F-52				x							x							x												
ML-14	MECHANICAL ROAD SWEEPING	F-12																		x	X	X	x					·				
ML-14	LITTER OBSERVATION / REMOVAL	Daily	X			X	x	X	x	x			X	X	X	X	x			x	X	X	x	X			X	X	X	X	x	
ML-15	NODE BUILDING 2 MAINTENANCE	F-1								x							x							X							X	
	REVERSIBLE LANE OPERATIONS	Daily	x			x	x	x	x	x			x	x	x	x	x			x	x	x	x	x			x	x	х	x	x	
	GATE MAINTENANCE & REPAIR												x							x							x					

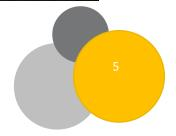






Fig. B-2 Work Accomplished This Month

Activity	Actual Work
152 Asphalt Pavement Surface Rpr (YD2)	61
153 Concrete Pavemnt Surface Rpr (YD2)	1.5
162 Surface Shoulder Rprs (MI)	0.75
202 Clean Drains (EA)	9
216 Fence Maint (LF)	400
218 Debris in Roadway (HR)	16
218 Litter Barrel Trash Cleanup (YD3)	60.3
220 Sweeping (Mech) (MI)	108
221 Sweeping Disposal (TON)	28
222 Sweeping - Hand (HR)	29.5
252 Veg Cntrl Mowing/Machine (ACR)	14
254 Veg Cntrl Hnd/Chem (HR)	145.5
301 Misc Sign Maint (EA)	8
304 Del Post Maint (EA)	12
314 Reversible Lane Ops (HR)	294
329 Courtesy Assistance (HR)	346.5
540 Graffiti Removal (SF)	12

C. Summary of Planned Maintenance that was Not Completed for the Month

Ferrovial Services completed all scheduled maintenance activities for the period of June, 2018. Frequencies and/or actual date of the month of some activities may have been adjusted based on actual conditions.

D. Summary of the Maintenance Activities and Results Performed for the Month Beyond Planned Maintenance

A summary of unplanned maintenance activities provided below:

Snow and Ice Control: None

Courtesy Patrol: None

Hazardous Materials Incidents: None





E. Operating Contractor's Incident Response Logs Related to Maintenance Activities

This section provides a summary of Ferrovial Services performance related to the Performance and Measurement Criteria listed in Appendix 6-1.1 of the Operating Contract.

The table below provides a listing of items recorded this month:

Element			FSNA	Response to Defects							
Category	Description	Location	Notified		gory 1	Category 2					
· · · · · · · · · · · · · · · · · · ·				Hazard Mitigation	Permanent Remedy	Permanent Repair					
	Guardrail	US36	1/16/2018			Reqd: 6 Months					
GP5.1	(Impact Damage)	MP 55.04 EB	23:32:00	N/A	N/A	Respd:					
						Actual: In Progress					
005.4	Guardrail	US36	3/2/2018	N1/A	N/A	Reqd: 6 Months					
GP5.1	(Impact Damage)	MP 49.40 WB	07:30:00	N/A	N/A	Respd:					
						Actual: In Progress					
005.4	Guardrail	I-25	4/16/2018	N1/A	N/A	Reqd: 6 Months					
GP5.1	(Impact Damage)	MP 217.22 NB	15:29:00	N/A	N/A	Respd:					
						Actual: In Progress					
CDOO	Sign Lighting	US36	5/2/2018	NI/A	NI/A	Reqd: 6 Months					
GP 8.2	(L2 Light Out)	MP 56.90 EB	22:00:00	N/A	N/A	Respd: Actual: In Progress					
						Regd: 6 Months					
ML 8.1	Lighting	040-U36-LHT-	5/2/2018	N/A	N/A	<u> </u>					
IVIL O. I	(South Bulb Out)	0230, MP 56.73	22:00:00	IN/A	IVA	Respd:					
						Actual: In Progress Regd: 6 Months					
ML 8.1	Lighting	040-l25-LHT-	5/2/2018	N/A	N/A	·					
IVIL O. I	(South Bulb Out)	0070, MP 214.85	22:00:00	IV/A	IVA	Respd:					
						Actual: In Progress					
MI O 1	Lighting	040-l25-LHT-	5/2/2018	NI/A	N/A	Reqd: 6 Months					
ML 8.1	(All Bulbs Out)	0050, MP 214.73	22:00:00	N/A	N/A	Respd:					
						Actual: In Progress					
CD o o	Sign Lighting	US36	5/2/2018	N/A	N/A	Reqd: 6 Months					
GP 8.2	(L1 Light Out)	MP 56.60	22:00:00	IN/A	N/A	Respd:					
						Actual: In Progress					
CD o o	Sign Lighting	US36	5/2/2018	N/A	N/A	Reqd: 6 Months					
GP 8.2	(L3 Light Out)	MP 56.60	22:00:00	IN/A	IN/A	Respd: Actual: In Progress					
						Regd: 6 Months					
GP 8.2	Sign Lighting	US36	5/2/2018	N/A	N/A	Respd:					
GF 6.2	(L2 Light Out)	MP 56.60	22:00:00	IVA	IVA	Actual: In Progress					
						Regd: 6 Months					
ML 8.1	Lighting	040-U36-LHT-	5/2/2018	N/A	N/A	Respd:					
IVIL O. I	(South Bulb Out)	0190, MP 56.47	22:00:00	IN/A	IVA	Actual: In Progress					
						Regd: 6 Months					
ML 8.1	Lighting	040-U36-LHT-	5/2/2018	N/A	N/A	Respd:					
IVIL O. I	(East Bulb Out)	0150, MP 56.22	22:00:00	IWA.	14/5	Actual: In Progress					
						Regd: 6 Months					
ML 8.1	Lighting	040-l25-LHT-	5/2/2018	N/A	N/A	Respd:					
IVIL O. I	(North Bulb Out)	0100, MP 215.02	22:00:00	14/7	1070	Actual: In Progress					
						Reqd: 6 Months					
ML 8.1	Lighting	040-l25-LHT-	5/2/2018	N/A	N/A	Respd:					
	(All Bulbs Out)	0020, MP 214.56	22:00:00		1411	Actual: In Progress					
						Reqd: 6 Months					
ML 8.1	Lighting	040-U36-LHT-	5/2/2018	N/A	N/A	Respd:					
	(West Bulb Out)	0220, MP 56.66	22:00:00		1 2 1	Actual: In Progress					
			-/-/			Reqd: 6 Months					
GP6.1	Traffic Sign	US36	5/4/2018	N/A	N/A	Respd:					
	(Impact Damage)	MP 49.35 WB	07:30:00			Actual: In Progress					
	0 1 - 11	11000	F 10 10 2 1 2			Regd: 6 Months					
GP5.1	Guardrail	US36	5/8/2018	N/A	N/A	Respd:					
	(Impact Damage)	MP 43.10 EB	07:45:00			Actual: In Progress					
	F.	11000	E 10 100 1 0			Regd: 6 Months					
GP9.1	Fence	US36	5/9/2018	N/A	N/A	Respd:					
- • •	(Impact Damage)	MP 49.35 WB	13:36:00			Actual: In Progress					
	Manatatia	11000	E /4 4/0040			Reqd: 28 Days					
GP10.1	Vegetation	US36	5/14/2018	N/A	N/A	Respd: 6/8/2018 02:30					
-	(Encroachment)	MP 39-57	06:12:00			Actual: 24.84 Days					





				Response to Defects							
Element Category	Description	Location	FSNA Notified	Cate	gory 1	Category 2					
Category			Notified	Hazard Mitigation	Permanent Remedy	Permanent Repair					
ML10.1	Vegetation (Encroachment)	I-25 MP 212-217	5/14/2018 07:00:00	N/A	N/A	Reqd: 28 Days Respd: 6/8/2018 02:30 Actual: 24.81 Days					
GP9.1	Fence (Impact Damage)	US36 MP 42.20 EB	5/14/2018 08:51:00	N/A	N/A	Reqd: 6 Months Respd:					
GP6.1	Traffic Sign	US36	5/15/2018	N/A	N/A	Actual: In Progress Reqd: 6 Months Respd:					
GF 0.1	(Impact Damage)	MP 57.10 EB	03:30:00	IVA	IVA	Actual: In Progress Regd: 6 Months					
GP6.1	Traffic Sign (Impact Damage)	US36 MP 46.80 EB	5/16/2018 15:00:00	N/A	N/A	Respd: Actual: In Progress					
GP11.2	Erosion (Hail Storm Damage)	US36 MP 40-43.4	5/19/2018 19:16:00	N/A	N/A	Reqd: 6 Months Respd: Actual: In Progress					
GP1.1	Debris (Debris Reported, Nothing Found)	US36 MP 57.00	6/3/2018 14:30:00	Reqd: 1 Hours Respd: 6/3/2018 15:25 Actual: 0.92 Hours	N/A	N/A					
GP1.1	Debris (Cleared Traffic Cone from Lanes)	US36 MP 42.00 EB	6/4/2018 14:26:00	Reqd: 1 Hours Respd: 6/4/2018 14:45 Actual: 0.31 Hours	N/A	N/A					
GP1.2	Pothole (Patched Pothole in Lanes)	US36 MP 52.60 WB	6/6/2018 12:17:00	N/A	N/A	Reqd: 6 Months Respd: 6/6/2018 14:02 Actual: 0.00 Months					
GP1.2	Pothole (Patched Pothole in Lanes)	US36 MP 55.50 WB	6/6/2018 09:54:00	Reqd: 24 Hours Respd: 6/6/2018 10:30 Actual: 0.60 Hours	N/A	N/A					
GP1.1	Debris (Cleared Debris from Lanes)	US36 MP 48.00 EB	6/9/2018 11:31:00	Reqd: 1 Hours Respd: 6/9/2018 12:10 Actual: 0.65 Hours	N/A	N/A					
GP1.1	Debris (Debris Reported, Nothing Found)	US36 MP 42.00 EB	6/11/2018 15:50:00	Reqd: 1 Hours Respd: 6/11/2018 16:22 Actual: 0.53 Hours	N/A	N/A					
GP1.1	Debris (Cleared Debris from Lanes)	US36 MP 45.6-45.8 EB	6/12/2018 21:42:00	Reqd: 1 Hours Respd: 6/12/2018 22:01 Actual: 0.31 Hours	N/A	N/A					
GP1.1	Debris (Cleared Pallates from Lanes)	US36 MP 215.25	6/15/2018 16:07:00	Reqd: 1 Hours Respd: 6/15/2018 17:05 Actual: 0.96 Hours	N/A	N/A					
GP1.1	Debris (Cleared Mattress from Lanes)	US36 MP 55.00 EB	6/17/2018 12:49:00	Reqd: 1 Hours Respd: 6/17/2018 13:40 Actual: 0.84 Hours	N/A	N/A					
GP3.5	Graffiti (Cleaned Graffiti From Sound Wall)	US36 MP 56.00 EB	6/20/2018 15:20:00	N/A	Reqd: 10 Days Respd: 6/22/2018 13:10 Actual: 1.90 Days	N/A					
GP1.1	Debris (Cleared Gas Can from Lanes)	US36 MP 55.9 EB	6/21/2018 11:41:00	Reqd: 1 Hours Respd: 6/21/2018 12:40 Actual: 0.98 Hours	N/A	N/A					
GP1.1	Debris (Cleared Chair from Lanes)	US36 MP 54.8 WB	6/21/2018 14:26:00	Reqd: 1 Hours Respd: 6/21/2018 15:13 Actual: 0.78 Hours	N/A	N/A					
GP13.1	Incident Response (Responded to Accident)	US36 MP 55.9 EB	6/22/2018 14:08:00	Reqd: 1 Hours Respd: 6/22/2018 15:01 Actual: 0.88 Hours	N/A	N/A					
M1.1	Debris (Cleared Ladder from Lanes)	US36 MP 49.2 EB	6/24/2018 10:15:00	Reqd: 1 Hours Respd: 6/24/2018 11:12 Actual: 0.94 Hours	N/A	N/A					
GP6.1	Traffic Signs (Impact Damage)	ŭ		N/A	N/A	Reqd: 6 Months Respd: 6/26/2018 09:46 Actual: 0.00 Months					
GP6.1	Traffic Signs (Impact Damage)	US36 MP 53.0 WB	6/26/2018 15:10:00	N/A	N/A	Reqd: 6 Months Respd: Actual: In Progress					
GP1.1	Debris (Cleared Debris from Lanes)	US36 MP 43.7 EB	6/26/2018 20:49:00	Reqd: 1 Hours Respd: 6/26/2018 21:32 Actual: 0.71 Hours	N/A	N/A					





Element				Response to Defects						
Category	Description	Location	BRS Notified	Cateo	Category 2					
Category				Hazard Mitigation	Permanent Remedy	Permanent Repair				
GP1.1	Debris (Debris Reported, Nothing Found)	US36 MP 57.00 WB	6/27/2018 19:31:00	Reqd: 1 Hours Respd: 6/27/2018 19:56 Actual: 0.41 Hours	N/A	N/A				
GP1.1	Debris (Cleared Mattress from Lanes)	US36 MP 49.3 WB	6/27/2018 00:23:00	Reqd: 1 Hours Respd: 6/27/2018 00:49 Actual: 0.43 Hours	N/A	N/A				

All items were completed within the required response time. Items that are *In Progress* are still within the allowed response time.

F. Detailed Results of All Inspections, Assessments, and Testing Activities

During this reporting period there were no special inspections, assessments, or testing results outside normal operating condition.

G. Monthly Toll System Performance Reports

Toll system operated within proposed parameters per Ferrovial Services observations.

H. Preventative Maintenance Plan and Progress

Preventative Maintenance work is contingent on Initial Works Package implementation.

I, J. Mean Time between Failure (MTBF), Mean Time To Repair (MTTR)

No Maintained Elements experienced a failure type breakdown this month. Ferrovial Services considers a breakdown to be a failure when the element cannot be used for its intended purpose until repaired.